

IT FIT 60/220...240/350 CS D L

ICUTRONIC IT FIT D CS L (non-isolated) | Linear / Area Constant Current - Non dimmable



Product family features

- Low THD <15% @ full load
- Input voltage: 220 240 VAC
- Ambient temp range ta: -25 to +50 °C
- Wide output voltage range
- Low LF-ripple < 5%
- Fixed output (no dimming)
- 5 years guarantee*

Product family benefits

- Flexible with 1 driver offers 4 output currents
- High quality light with very low ripple
- Very high efficiency
- Enable slim fixture design with flat 21 mm height metal housing
- Long lasting and high reliability
- Non-isolated driver

Areas of application

- Linear and area lighting
- Office, industrial and shop lighting

Page 1 of 6

Product datasheet

Technical data

Electrical data

Nominal input voltage	220240 V
	50/60 Hz
Mains frequency	
Input voltage AC	198264 V
Current set	DipSwitch
Power factor λ	0.90C0.98 ¹⁾
Efficiency in full-load	93 % ²⁾
Device power loss	4.6 W
Inrush current	29.9 A ³⁾
Max. ECG no. on circuit breaker 10 A (B)	15
Max. ECG no. on circuit breaker 10 A (C)	24
Max. ECG no. on circuit breaker 16 A (B)	25
Max. ECG no. on circuit breaker 16 A (C)	38
Max. ECG no. on circuit breaker 25 A (B)	-
Surge capability (L/N-Ground)	2 kV ⁴⁾
Surge capability (L-N)	1 kV ⁵⁾
Nominal output voltage	90175 V ⁶⁾
Nominal output current	200 / 250 / 300 / 350 mA ⁷⁾
Output ripple current (100 Hz)	< 5 %
Output PSTLM	≤1
Output SVM	≤0.4
Nominal output power	20.761.2 W
Maximum output power	61.2 W
U-OUT (working voltage)	250 V
Total harmonic distortion	< 15 % ⁸⁾
Default output current	350 mA

 $^{^{1)}}$ Full load at 220...240 $\mathrm{V}_{\mathrm{AC}}^{}/\mathrm{50~Hz}$

²⁾ at 230 V, 50 Hz

 $^{^{3)}}$ t width = 220 μ s typical (measured at 50 % I peak)

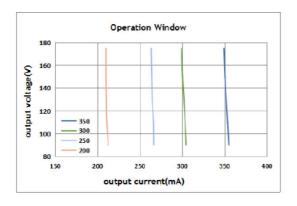
⁴⁾ L/N – PE acc to EN 61547 Cluase 5.7

 $^{^{6)}}$ At 200/250 mA output current / At 300/350 mA output current

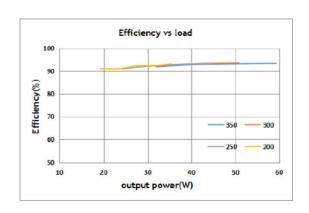
^{7) &}lt;sub>±5%</sub>

⁸⁾ At full load

Typical Operating window



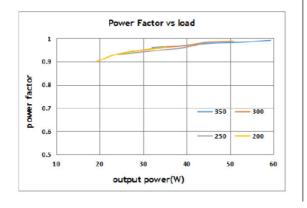
Typical Efficiency vs load



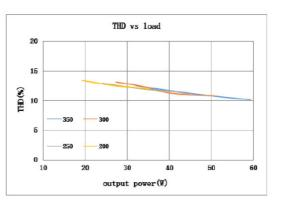
IT FIT 60220-240350 CS D L

IT FIT 60220-240350 CS D L

Typical Power factor vs load



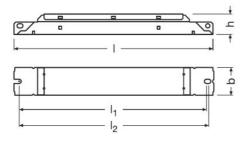
Typical THD vs load

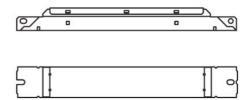


IT FIT 60220-240350 CS D L

IT FIT 60220-240350 CS D L

Dimensions & weight





Mounting hole spacing, length	200.0 mm
Product weight	124.00 g
Cable cross-section, input side	0.51.5 / 0.751.5 mm ² 1)
Cable cross-section, output side	0.51.5 mm ² 1)
Wire preparation length, input side	78 mm
Wire preparation length, output side	78 mm
Length	210.0 mm
Width	30.0 mm
Height	21.0 mm

¹⁾ Solid/ Flexible Leads

Colors & materials

Casing material	Metal
-----------------	-------

Temperatures & operating conditions

Ambient temperature range	-25+50 °C
Maximum temperature at tc test point	75 °C
Max.housing temperature in case of fault	110 °C
Temperature range at storage	-2580 °C
Permitted rel. humidity during operation	585 % ¹⁾

¹⁾ Maximum 56 days/year at 85 %

Lifespan

ECG lifetime	50000 / 100000 h ¹⁾

 $^{^{1)}}$ At maximum $_{c}^{T} = 70^{\circ}\text{C} / 10\%$ failure rate

Additional product data

Encapsulated	No

Product datasheet

Predecessor EAN	4052899617407
-----------------	---------------

Capabilities

Dimmable	No
Overheating protection	Automatic reversible
Overload protection	Automatic reversible
Short-circuit protection	Automatic reversible
No-load proof	Yes
Intended for no-load operation	No
Max. cable length to lamp/LED module	2.0 m ¹⁾
Suitable for fixtures with prot. class	1/11
Control interface	-
Detection angle (Light sensor)	-
Detection angle (PIR)	-
Number of channels	1

 $^{^{1\!\!})}$ Output wires must be routed as close as possible to each other

Programming

Box programming	No
Tuner4TRONIC	No
Tuner4TRONIC Field App	No

Certificates & standards

Approval marks – approval	CE / ENEC / CCC / RCM / BIS / EAC / UKCA / TISI
Standards	Acc. to IEC 61347-1/Acc. to IEC 61347-2-13/Acc. to IEC 62384/Acc. to IEC 61000-3-2/Acc. to IEC 61547/Acc. to IEC 6100-4-5
Type of protection	IP20

Logistical data

Commodity code	850440839000

Environmental information

Information according Art. 33 of EU Regulation (EC) 1907/2006 (REACh)	
Date of Declaration	09-05-2023
Primary Article Identifier	4062172212748
Candidate List Substance 1	Lead
CAS No. of substance 1	7439-92-1

Product datasheet

Safe Use Instruction	The identification of the Candidate List substance is sufficient to allow safe use of the article.		
Declaration No. in SCIP database	3cd30b7c-b9db-408a-99ca-b03ad7d2c29d		

Download Data

	File
大	User instruction User instruction
大	Certificates IT FIT CS L DEKRA 35 117749 080321
Z	Certificates IT FIT CS L CB NL 71241 080321

Ecodesign regulation information:

Intended for use with LED modules.

The forward voltage of the LED light source shall be within the defined operating window of the control gear in all operating conditions including dimming if applicable.

Separate control gear and light sources must be disposed of at certified disposal companies in accordance with Directive 2012/19/EU (WEEE) in the EU and with Waste Electrical and Electronic Equipment (WEEE) Regulations 2013 in the UK. For this purpose, collection points for recycling centres and take-back systems (CRSO) are available from retailers or private disposal companies, which accept separate control gear and light sources free of charge. In this way, raw materials are conserved and materials are recycled.

Logistical Data

Product code	Product description	Packaging unit (Pieces/Unit)	Dimensions (length x width x height)	Volume	Gross weight
4062172212748	IT FIT 60/220240/350 CS D L	Shipping carton box 20	237 mm x 162 mm x 130 mm	4.99 dm³	2789.00 g

The mentioned product code describes the smallest quantity unit which can be ordered. One shipping unit can contain one or more single products. When placing an order, for the quantity please enter single or multiples of a shipping unit.

Disclaimer

Subject to change without notice. Errors and omission excepted. Always make sure to use the most recent release.